


- 1. Texture: How materials feel to the touch
- 2. Some Textures are <u>TACTILE</u>, which means we can FEEL the variation in the surface.
- 3. Some textures are <u>VISUAL</u>, which means they have been <u>APPLIED</u> to the surface using line and color.



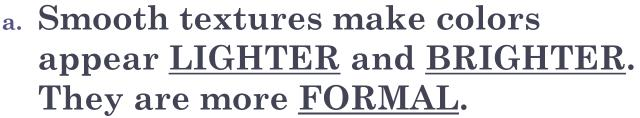
TEXTURES AFFECT US IN MANY WAYS:

- a. They influence the amount of <u>LIGHT</u> an object reflects.
- b. They affect **SOUND** quality.
- c. They affect the <u>CARE</u> and <u>UPKEEP</u> of an object.
- d. They are sources of <u>BEAUTY</u> and CHARACTER.



TEXTURES ADD VISUAL INTEREST TO A ROOM DESIGN.





- b. Shiny textures have a more INTENSE color.
- c. Rough textures make colors look <u>DARK</u> and <u>LESS INTENSE</u>. They are more <u>INFORMAL</u>.
- d. Muted textures have a **DULL** color.



Heavily textured walls will make a room APPEAR SMALLER.



Walls with <u>little</u> or <u>no texture</u> make a room <u>APPEAR LARGER</u>.



Examples of

IRXIURE

Within Interiors






























PATTERN

- 1. <u>Pattern</u>: Design repeated over and over to create visual appeal within a room
- **❖** Patterns draw your <u>EYE</u> around the room .
- **❖** Pattern must be used <u>CAREFULLY</u> within an interior or it could become OVERWHELMING.
- Usually patterns are found <u>SUBTLY</u> within interiors. Look for them in the carpets, walls or decorations.

Examples of

PATTERN

Within Interiors





Lou Andrea Javan







